ILCV2000-G34

In-line Check Valve

DESCRIPTION

An in-line, poppet-type check valve

OPERATION

When pressure at 1 rises above the spring bias pressure, the poppet is lifted and flow allowed from 1 to 2 .

The valve is closed (checked) from ② to ①.

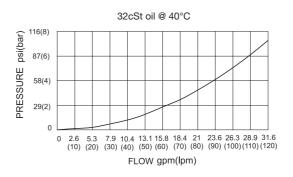
SPECIFICATIONS

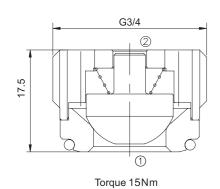
Max.Operating Pressure	350bar
Flow	See PRESSURE DROP VS.FLOW graph.
Internal Leakage	2 drops/min max. at 350bar
Cracking Pressure	<0.5bar
Temperature	-40°F to +250°F(-40°C to +120°C)
Fluids	Mineral-based fluids with viscosities of 7.4 to 420 cSt.
Housing Material	Steel & Ductile iron rated to 350bar

SYMBOL



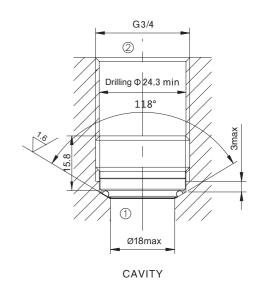
PRESSURE DROP VS.FLOW





108

ILCV2000-G34 TOOL



Φ24