LSV2-10-4 TC

4-Way,2-Position, Spool-type Solenoid Valve

DESCRIPTION

A solenoid operated, 4-way, 2-position, spool-type cartridge valve

OPERATION

When de-energized, the valve allows flow from 4 to 1 while blocking 2 and 3. When energized, the cartridge's spool shifts to allow flow from 2 to 1 and from 4 to 3 or from 3 to 4.

Operation of Manual Override Option

To override, push button in, twist counterclockwise 180° and release. In this position, valve will remain detented in the shifted condition. To return to normal operation, push button in, twist clockwise 180° and release. Override will be detented in this position.

SYMBOL

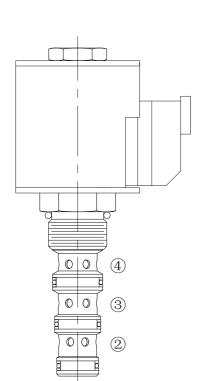


SPECIFICATIONS

Operating Pressure	207bar
Flow	See PRESSURE DROP VS.FLOW graph.
Internal Leakage	82 cc/min max. at 207bar
Temperature	-40°F to +212°F(-40°C to +100°C)
Coil Duty Rating	Continuous from 85% to 115% of nominal voltage
Filtration	See Page N-1
Fluids	Mineral-based fluids with viscosities of 7.4 to 420 cSt.
Cavity	10-4,See page M-2

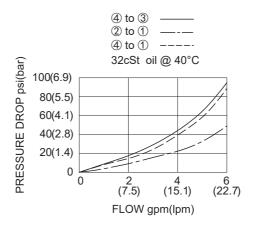
Housing Material

6061-T6 aluminum alloy rated at 207Bar, Steel & Ductile iron rated at 350Bar



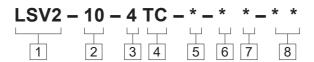
(1)

PRESSURE DROP VS.FLOW





TO ORDER



1 Function

LSV2=Solenoid Valve

2 Size

10=10 Size

3 Flow Path

4=4-Way

4 Style

TC=Tandem Center

5 Manual Override Options

Omit=None

M=Manual Override

6 Coil Voltage

1=12 **VDC 2**=24 **VDC** 3=110 VAC

4=220 VAC

5=10 **VDC**

D= Double Lead

Coil Connector Type

H= Hirschmann

C= Conduit

ER= Deutsch Connector(Water-proof Coil)

B= Double Spade

8 Port Size

Omit= None 6T=SAE 6 8T=SAE 8

2G=G 1/4 **3G**=G 3/8

XSee page K-6 for detail of

housing

X Other port sizes are available

INSTALLATION DIMENSIONS

Coil Must Be Installed With Letter Up

Unit=Millimeters

