LSV2-10-3

3-Way,2-Position, Spool-type Solenoid Valve

DESCRIPTION

A solenoid operated, 3-way, 2-position, spool-type cartridge valve.

OPERATION

When de-energized, the valve allows flow from ② to ① or from ① to ② ,while blocking flow at ③ . When energized, the cartridge's spool shifts to allow flow from ① to ③ or from ③ to ① , while blocking flow at ② .

Operation of Manual Override Option

To override, push button in, twist counterclockwise 180° and release. In this position, valve will remain detented in the shifted condition. To return to normal operation, push button in, twist clockwise 180° and release. Override will be detented in this position.

SYMBOL

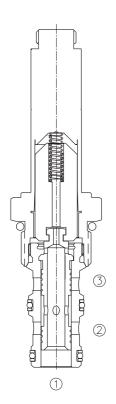


SPECIFICATIONS

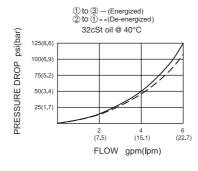
Operating Pressure	207bar
Flow	See PERFORMANCE CHARACTERISTIC graph.
Internal Leakage	(per land)82cc/min max. at 207bar
Temperature	-40°F to +212°F(-40°C to +100°C)
Coil Duty Rating	Continuous from 85% to 115% of nominal voltage
Filtration	See page N-1
Fluids	Mineral-based fluids with viscosities of 7.4 to 420 cSt.
Cavity	10-3,See page M-2

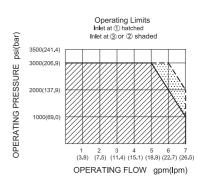
Housing Material

6061-T6 aluminum alloy rated to 207bar, Steel & Ductile iron rated to 350bar



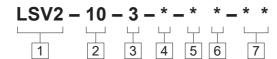
PRESSURE DROP VS.FLOW







TO ORDER



1 Function

LSV2=Solenoid Valve

2 Size

10=10 Size

3 Flow Path

3=3-Way

4 Manual Override Options

Omit=None

M=Manual Override

5 Coil Voltage

1=12 VDC 2=24 VDC 3=110 VAC 4=220 VAC 5=10 VDC

6 Coil Connector Type

D= Double Lead

S= Single Lead

H= Hirschmann

C= Conduit

ER= Deutsch Connector(Water-proof Coil)

B= Double Spade

7 Port Size

Omit=None

6T=SAE 6

8T=SAE 8 **2G**=G 1/4

3G=G 3/8

XSee page K-5 for detail of

housing

INSTALLATION DIMENSIONS

Coil Must Be Installed With Letter Up

Unit=Millimeters

