LSV6-12-2 NCSP

2-Way,2-Position,Bi-directional Normally closed,Poppet-type Solenoid Valve

DESCRIPTION

A solenoid operated, 2-way, 2-position, normally closed, poppet-type bi-directional cartridge valve.

OPERATION

When de-energized, the valve blocks flow in both directions. When energized, the poppet shifts to allow flow in either direction.

Operation of Manual Override Option

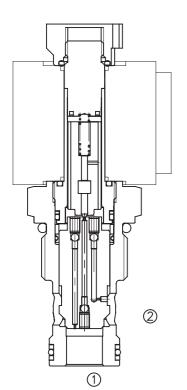
To override, push button in, twist counterclockwise 180° and release. In this position, the valve will remain open in a detented condition. To return to normal operation, push button in, twist clockwise 180° and release. Override will be detented in this position.

SYMBOL

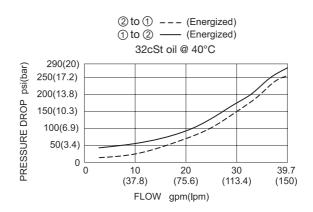


SPECIFICATIONS

| Max.Operating Pressure | 350bar |
|------------------------|--|
| Flow | See PRESSURE DROP VS.FLOW graph. |
| Internal Leakage | 5drops/min max. at 350 bar |
| Temperature | -40°F to +212°F(-40°C to +100°C) |
| Coil Duty Rating | Continuous from 85% to 115% of nominal voltage |
| Filtration | See page N-1 |
| Fluids | Mineral-based fluids with viscosities of 7.4 to 420 cSt. |
| Cavity | 12-2,See page M-3 |
| Housing Material | Steel & Ductile iron rated to 350bar |

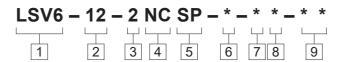


PRESSURE DROP VS.FLOW





TO ORDER



1 Function

LSV6=Solenoid Valve

2 Size

12=12 Size

3 Flow Path

2=2-Way

4 Style

NC=Normally Closed

5 **Type**

SP=Poppet

6 Manual Override Options

Omit=None

M=Manual Override

7 Coil Voltage

1=12 VDC **2**=24 VDC

3=110 VAC 4=220 VAC

8 Coil Connector Type

D= Double Lead

H= Hirschmann

ER= Deutsch Connector(Water-proof Coil)

9 Port Size

Omit=None

16T=SAE 16

8G=G 1

XSee page K-8 for detail of

housing

XOther port sizes are available

INSTALLATION DIMENSIONS

Coil Must Be Installed With Letter Up

Unit=Millimeters

