LSV2-10-2 NCP

2-Way,2-Position,Normally closed Poppet-type Solenoid Valve

DESCRIPTION

A solenoid operated, 2-way, 2-position, normally closed, poppet-type cartridge valve.

OPERATION

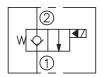
When de-energized, the valve acts as a check valve, allowing flow from 1 to 2, while blocking flow from 2 to 1.

When energized, the poppet lifts to open the ② to ① flow path.

Operation of Manual Override Option

To override, push button in, twist counterclockwise 180° and release. In this position, the valve will remain open in a detented condition. To return to normal operation, push button in , twist clockwise 180° and release. Override will be detented in this position.

SYMBOL

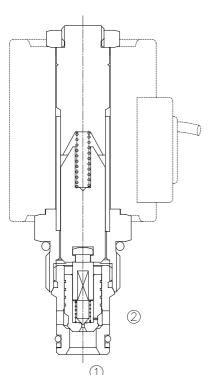


SPECIFICATIONS

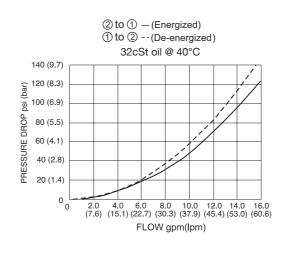
Max.Operating Pressure	207bar
Flow	See PRESSURE DROP VS.FLOW graph.
Internal Leakage	3 drops/min max. at 207bar
Temperature	-40°F to +212°F(-40°C to +100°C)
Coil Duty Rating	Continuous from 85% to 115% of nominal voltage
Filtration	See page N-1
Fluids	Mineral-based fluids with viscosities of 7.4 to 420 cSt.
Cavity	10-2,See page M-2

Housing Material

6061-T6 aluminum alloy rated to 207bar, Steel & Ductile iron rated to 350bar

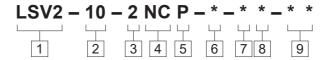


PRESSURE DROP VS.FLOW





TO ORDER



1 Function

LSV2=Solenoid Valve

2 Size

10=10 Size

3 Flow Path

2= 2-Way

4 Style

NC=Normally Closed

5 **Type**

P=Poppet

6 Manual Override Options

Omit=None

M=Manual Override

7 Coil Voltage

1=12 VDC 2=24 VDC 3=110 VAC

4=220 VAC

5=10 VAC

8 Coil Connector Type

D= Double Lead

S= Single Lead

H= Hirschmann

C= Conduit

ER= Deutsch Connector(Water-proof Coil)

B= Double Spade

9 Port Size

Omit= None

6T=SAE 6

8T=SAE 8

3G=G 3/8

4G=G 1/2

X See page K-4 for detail of

housing

X Other port sizes are available

INSTALLATION DIMENSIONS

Coil Must Be Installed With Letter Up

Unit=Millimeters

